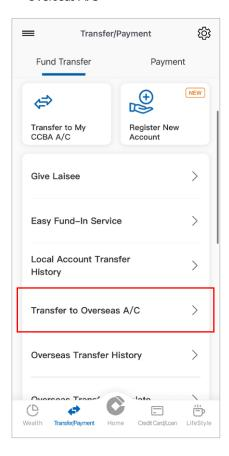
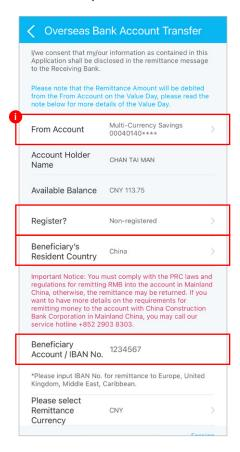


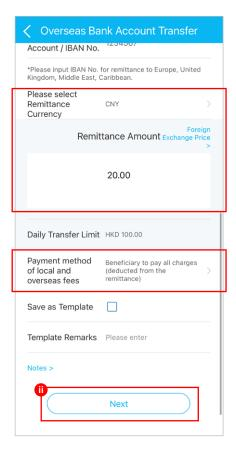
Overseas Bank Account Transfer Guide

 Logon your mobile banking account and select "Transfer to Overseas A/C"

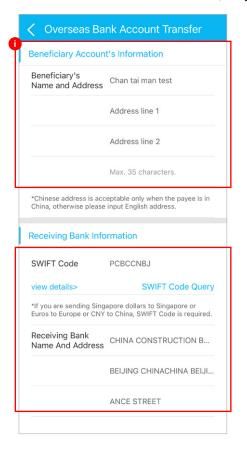


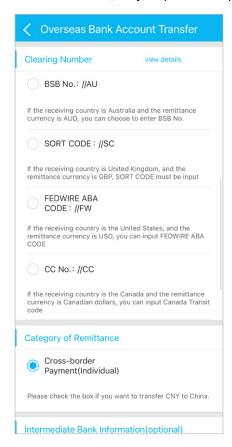
Select "From Account", Register, Beneficiary's Resident Country, Beneficiary Account, Remittance Currency and Amount, Payment method of local and overseas fees, tap "Next" to proceed

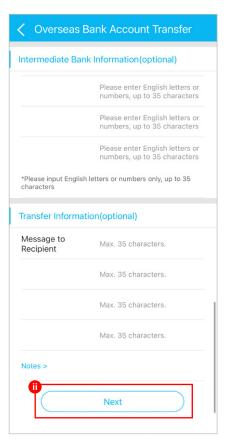




O Please enter the "Beneficiary Account's Information", "Receiving Bank Information", "Clearing Number" (if any), "Intermediate Bank Information" (if any), "Transfer Information" (If any). Tap "next" to proceed










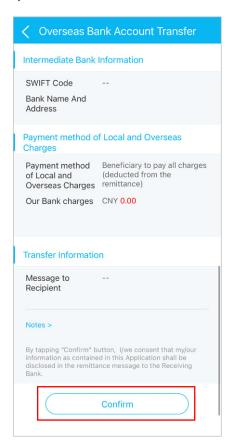
Overseas Bank Account Transfer Guide

• Review the confirmation page, tap "Confirm" to proceed



Senter the 6-digit Mobile Token Password. You may also select Biometric Credential Authentication Service (if activated) for authentication





Instruction submitted

